

## **Ball Valve to Actuator Repair Kit**

HPO-5071/5072/5073

## **Installation Guide**

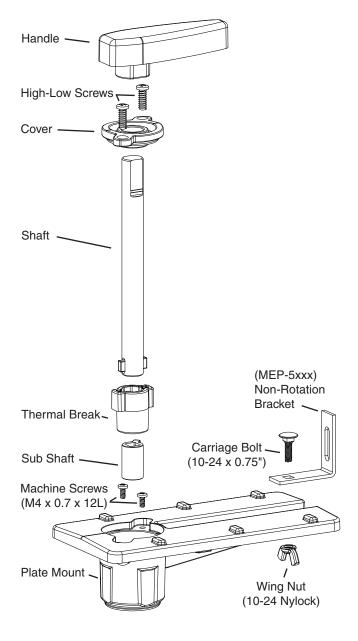
## Assembly

- 1. Assemble the kit to the valve (see the illustrations on this page and the next for examples).
- 2. Rotate the valve to the full clockwise position.
- 3. Pull the handle off the shaft.
- 4. Position the actuator in full clockwise position and place the actuator over the shaft.
- 5. Attach the non-rotation bracket to the actuator and tighten the fastener attaching the bracket to the plate mount.
- 6. Fasten the actuator to the shaft (via actuator setscrews or bolts).
- 7. Place the handle back on the shaft.
- NOTE: The discontinued HPO-5071 kit can be used to repair the following KMC **ball** valves with MEP-**5000** series actuators (only):
  - VEP-43ABBxxx/VEB-4602CBxx through VEP-43GBBxxx/VEB-4610FBxx
  - VEP-45A1xxxx/VEB-4302Bxxx through VEP-45H4xxxx/VEB-4312Dxxx
  - VEP-83ABBxxx through VEP-83FDBxxx (discontinued)
  - VEP-85A1xxxx through VEP-85F3xxxx (discontinued)

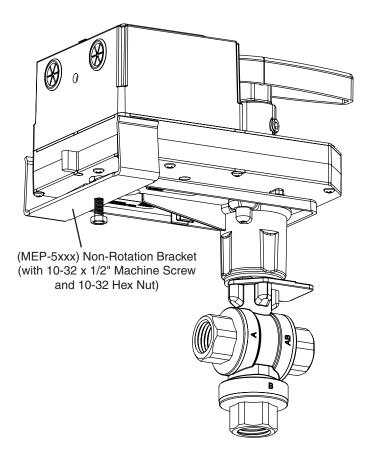
The HPO-5073 kit can be used to repair the following KMC **ball** valves with **(non-Quick-Mount)** MEP-4000 series actuators (only):

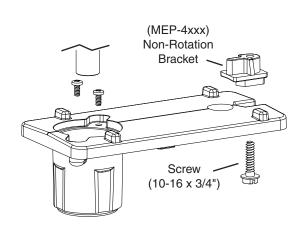
- VEP-43ABB7xx/VEB-4602CBCx through VEP-43GBB7xx/VEB-4610FBCx
- VEP-45A1x7xx/VEB-4302BBCx through VEP-45H4x7xx/VEB-4312DBCx

The HPO-5072 kit can repair all the electronic valves listed above, plus the pneumatic **VCB-41/42/46** series. It has the newer style non-rotation bracket for MEP-5000 actuators that attaches underneath the plate mount (see the illustration on the next page), plus non-rotation brackets for the MEP-4000 series and MCP-3631 actuators.



HPO-5071 Kit



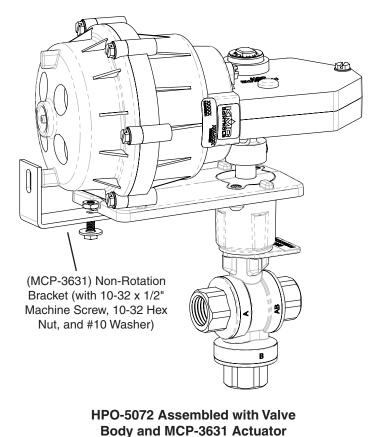


HPO-5073 Kit for MEP-4xxx Actuators

## Maintenance

No routine maintenance is required. Each component is designed for dependable, long-term reliability, and performance. Careful installation will also ensure long-term reliability and performance.

HPO-5072 Assembled with Valve Body and MEP-5xxx Actuator



NOTE: For more information, see the relevant data sheets for the valves and actuators.

KMC Controls, Inc. 19476 Industrial Drive New Paris, IN 46553 574.831.5250 www.kmccontrols.com info@kmccontrols.com