

TPE-1475/1477 Series

Low Pressure Transducers

Description and Application

These low pressure transducers can be used to measure positive, negative, or differential pressure. Each model offers six easily selectable pressure ranges and three selectable outputs.

The piezoresistive sensor is ideal for monitoring the pressure of air or other clean inert gases and is limited only to those media that will not attack polyetherimide, silicon, fluorosilicone, silicone, EPDM, and neoprene seals.

The units feature switch-selectable pressure ranges and output signal options for the most flexible applications. Typical HVAC applications include monitoring of filter differential pressure or duct pressure. The output signal is factory-calibrated and temperature-compensated for highest start-up accuracy and trouble-free operation.

They can be powered from a 20 to 28 volt AC or DC power source. They incorporate a high-impact, black ABS plastic enclosure.

The unit may be mounted in any position (using the two holes provided on the base of the unit) but typically is installed on a vertical surface with the pressure ports on the right and the cable entrance on the left. (Avoid locations where severe vibrations or excessive moisture are present, and ensure enough space around the unit exists to connect the pressure tubing without kinking.)

The enclosure has a standard 1/2-inch conduit opening and may be installed with either conduit and a conduit coupler or a cable-gland-type fitting.

DO NOT USE for these applications:

- Oxygen service
- Explosive/hazardous environments
- Flammable or combustible materials
- Emergency stop devices or in any other application where failure of the product could result in personal injury



Key Features

- ◆ Three switch-selectable voltage/current outputs of 4–20 mA (2-wire), 0–5 VDC (3-wire), or 0–10 VDC (3-wire)
- Can measure positive, negative, or differential pressures
- Six switch-selectable pressure ranges (inches water column or pascals)
- ◆ Can be powered by 20 to 28 VAC or VDC
- Push-button auto-zero

Models

The TPE-1475-xx series have both pressure ports on the side. The TPE-1477-xx series have an integrated duct probe and one pressure port on the side. Models are available with the following switch-selectable pressure ranges:

TPE-147x-21	-1 to +1", -2 to +2", -4 to +4", 0 to
	1", 0 to 2", 0 to 4" wc
TPE-147x-22	-3 to +3", -5 to +5", -8 to +8", 0 to 3", 0 to 5", 0 to 8" wc
TPE-147x-24	-250 to +250", -500 to +500",
11 L 11/ X 21	-1000 to +1000", 0 to 250, 0 to
	500, 0 to 1000 Pa

Specifications

Pressure Ranges (See the Models section on the

previous page)

Accuracy ±1% FSO (Full Scale Output)

Measurement Type Differential (two port), static,

velocity, and total pressures

Response Time 250 ms

Stability <±1% FSO per year

Thermal Effects < ±3% over compensated

range

Compensated Range 32 to 122° F (0 to 50° C)

Proof Pressure 40" wc **Burst Pressure** 60" wc

Operating Conditions

32 to 158° F (0 to 70° C), 10 to 90% RH non-condensing

Media Compatibility Non-corrosive, non-ionic

fluids such as clean dry air or

inert gases

Power Supply (at transmitter)

20 to 28 VAC/VDC (non-isolat-

ed half-wave rectified)

Supply Current < 4 mA

Input Voltage Effect Negligible over specified

operating range

Protection Circuitry Reverse voltage protected and

output limited

Output Signal Options (Switch Selectable)

4–20 mA (2-wire) 0–5 VDC (3-wire) 0–10 VDC (3-wire)

Current Output Drive Capability

400 ohm maximum @ 24 VDC

Voltage Output Drive Capability

10K ohm minimum

Zero Adjustment Push-button auto-zero

Wiring Connections Screw terminal block (14 to 22

AWG)

Pressure Connections

Barbed ports for 0.170" ID flexible tubing (two for TPE-1475 or one port and one probe for TPE-1477)

Conduit Connection Access hole for 1/2" NPT con-

duit or cable gland

Enclosure High-impact black ABS plas-

tic, 4.56" W x 3.32" H x 2.11" D (115.8 mm x 84.3 mm x 53.6 mm), not including probe or

ports

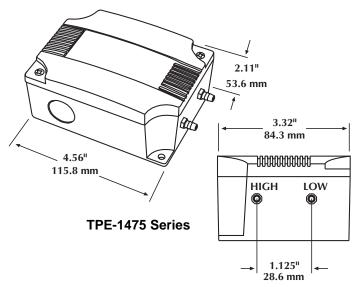
Weight 5.6 oz. (159 grams)

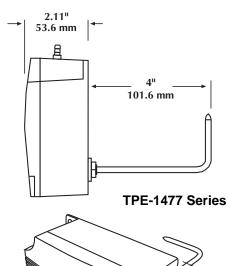
Manufacturing ISO 9001 registered quality

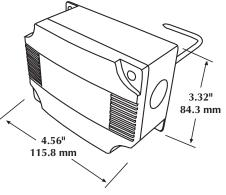
system

Regulatory CE and RoHS Compliant

Dimensions







Accessories

HFO-0015	Low-pressure pick-up tube, 4" (101 mm) long
HFO-0016	Low-pressure pick-up tube, 6 " (152 mm) long
SSS-1002	Differential pressure flow sensor, one sensing point, 3-5/32 " (80 mm) length
SSS-1003	Differential pressure flow sensor, two sensing points, 5-13/32 " (137 mm) length
SSS-1004	Differential pressure flow sensor, three sensing points, 7-21/32 " (195 mm) length
SSS-1005	Differential pressure flow sensor, four sensing points, 9-29/32" (252 mm) length
XEE-6111-040	Transformer, 120-to-24 VAC, 40 VA, single -hub
XEE-6112-040	Transformer, 120-to-24 VAC, 40 VA, dual -hub







KMC Controls, Inc. 19476 Industrial Drive New Paris, IN 46553 574.831.5250 www.kmccontrols.com info@kmccontrols.com

© 2013 KMC Controls, Inc. 717-035-54B